

~Enjoy a 7 Days free rides of all JR trains including Shinkansen Bullet Train~ with Kikubari Travel Concierge Hotline with multilingual –English, Mandarin, Cantonese, Hokkien, Bahasa & B. Indonesia

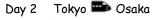


Day 1 Arrival Narita (NRT) 🖨 Tokyo Hotel

Exchange for your Rail Pass, overnight at Tokyo before proceed to Osaka the next day.

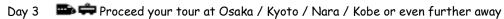
Interesting places in Tokyo: Shinjuku, Metropolitan Government Observatory Tower, Akihabara, Shibuya, Harajuku, Ginza (Yurakucho) Imperial Palace, etc

Accommodation: Tokyo Hotel (with breakfast)



Enjoy Shinkansen (Bullet Train) ride to Osaka [if weather permitted, don't miss Mount Fuji view from Shinkansen (bullet train)].

Accommodation: Osaka Hotel (with breakfast)



- 📟 Osaka: Osaka Castle, Universal Studio Japan, Shinsaibashi & Dotonbori etc
- 🖷 Kyoto: Kyoto Tower, Nijo Castle, Saga Arashiyama area, Underground Porta etc..
- 📟 Nara: Kofukuji, Todaiji Temple & Deer Park, Kasuga Shrine etc
- 🚃 Kobe: Kobe Harbourland, Mosaic, Kobe China Town, Sannomiya, Ijinkan etc..

Accommodation: Osaka Hotel (with breakfast)



Gifu: Gifu Castle, Gifu Koen Park, Kinkasan Mount, etc...

Design your itinerary, tell us if you need assistance 🖨 📟

- 📟 By using Hida bus @ УЕN2,500 per person per way, you may visit Shirakawago.
- By using local train (not JR) @ YEN1,320 per person per way, you may visit Gujo-Hachiman, which famous for hands-on experience on food replica.

Accommodation: Gifu Hotel (with breakfast)

Day 5 Gifu Nagoya Tokyo, free for your own leisure and enjoy Tokyo Tokyo Free For your own leisure and enjoy Tokyo Tokyo Vokohama / Nikko / Kamakura / Factory outlet or even further away. Your rail pass is taking you to anywhere and everywhere

- Yokohama: Yamashita Park, Chinatown, Ramen Museum, Minato Mirai 21, etc.
- Mikko: Toshogu Shrine, Futarasan Shrine, Nikko Cypress path etc..
- 🗯 Kamakura: Great Buddha, Tsurugaoka Hachimangu Shrine, Komachi Dori Avenue etc..


Accommodation: Tokyo Hotel (with breakfast)

ay 6 Transfer to Narita Airport by Airport Limousine bus or by our SIC transfer.









Tour rate (YEN), based on Single / Twin sharing:

Tour Fare (YEN/person)	Twin / Triple	Single Supplement
Budget (No Triple):		
Chisun Hotel Hamamatsu-cho Tokyo or similar class	61,000	15,000
Chisun Hotel Shin Osaka or similar class		
*Saturday & eve of P. Holiday in Japan, surcharge @ ¥400 per person per night		
Gifu Comfort Hotel or similar class		
3 Star:		
Shinagawa Prince Hotel Tokyo or similar class	70,500	25,000
Osaka Dai-ichi Hotel or similar class		
*Saturday & eve of P. Holiday in Japan, surcharge @ ¥1,050 per person per night		
Sunroute Gifu Hotel or similar class		
*within 5 mins walking distance from Gifu Station		
4 Star:		
Tokyo Metropolitan Hotel or similar class	77,000	30,000
*Saturday & eve of P. Holiday in Japan, surcharge @ ¥1,450 per person per night		
Osaka New Hankyu Hotel or similar class		
*Saturday & eve of P. Holiday in Japan, surcharge @ ¥550 per person per night		
Gifu Miyako Hotel (Standard room) or similar class		
*with 15 mins drive (taxi at approximately YEN1,500/way) from Gifu Station		
5 Star:		
Hyatt Regency Tokyo or similar class	94,000	35,000
*Saturday & eve of P. Holiday in Japan, surcharge @ ¥1,200 per person per night		
Swissotel Nankai Osaka or similar class		
*Saturday & eve of P. Holiday in Japan, surcharge @ ¥3,080 per person per night		
*On 2,9-10,16,23&30Oct, 6,13,20&27Nov; surcharge @ ¥3,650 per person per night		
Gifu Miyako Hotel (Premium room) or similar class		

## Package inclusive of:

- 4 7 Consecutive days rail pass [Ordinary Cars for budget, 3 & 4 star; Green Cars for 5 star]
- 5 Nights Hotel room with breakfast only.
- ♣ Departure airport transfers by using Airport Limousine Bus or our SIC van / coach.

## Remarks:-

- 1. Rates above valid till 31 March 2011.
- 2. Please feel free to refer to our sales support for hotel extension.
- 3. You will need to change a Japan Rail Pass with an exchange order.
- 4. Tour fare quoted above is **EXCLUSIVE** of international/domestic airfare, airport taxes, fuel surcharge, entrance fees for sightseeing spots, all meals which not stated as per itinerary, local bus & local train which is not under JR coverage.
- 5. Sightseeing spots given above is for reference only, you may design your own itinerary.
- 6. Black out date: 31 Dec 2010 03 Jan 2011.
- 7. You cannot use an Exchange Order when you travel on JR lines. Turn in your Exchange Order and obtain your JAPAN RAIL PASS at one of the JAPAN RAIL PASS exchange offices. (Please note the Service hours and closing days.)
- 8. Your Exchange Order must be turned in for a JAPAN RAIL PASS within three months of the date the Order was issued.
- 9. When you make the exchange you will be asked to fill in a simple application form (You can fill in the form when you are in Japan) and also to show the Temporary Visitor visa that was stamped in your passport when you entered Japan. You must show your passport with the Temporary Visitor stamp in it in order for your Rail Pass exchange order to be screened.
  - Without your passport, the pass exchange will not be made. (A photocopy of your passport is also not acceptable because you must show the "Temporary Visitor" stamp in it.)
  - 4 The type of PASS described on the Exchange Order cannot be changed.
- 10. Courier service for luggage available at any Narita / Osaka Airport @ approximately YEN2,200 per piece.
- 11. Arrangement for hotels are subject to final adjustment and confirmation.

